


TWN4 MultiTech 2 LEGIC M LF HF (SM-4200/4500 frontend)

Multi-frequency RFID module (LF/HF) with NFC support



TWN4 MultiTech 2 LEGIC M LF HF (exemplary illustrations)

The contactless RFID readers and modules of the ELATEC TWN4 MultiTech 2 LEGIC family are a direct enhancement of the TWN4 MultiTech LEGIC readers with the same form factors (PCB modules and desktop readers with housing). During the development of the TWN4 MultiTech 2 LEGIC family, special emphasis has been placed on optimizing the HF performance (13.56 MHz). Compared to the predecessor TWN4 MultiTech LEGIC, the read range could be increased by more than 50% for LEGIC transponders and even doubled for some HF transponders.

TWN4 MultiTech 2 LEGIC M LF HF key features include a powerful SDK for writing apps that are executed directly on the module, the possibility to upgrade the firmware in the field, and transparent data exchange with the RFID media. Additionally, the module can read more than 60 RFID technologies from low (LF) and high frequency (HF) bands, including NFC. This gives the option to select as many of the technologies required instead of being forced to select just a few ones.

Special features:

- + Possibility to read more than 60 RFID technologies
- + Two RFID frequencies (125 kHz/13.56 MHz) and NFC support in a compact form factor for easy integration
- + Optimized HF read performance
- + Powerful SDK for writing apps which are executed directly on the module
- + Firmware update in the field possible
- + On-board 18 kB flash storage, e.g. for storing user accessible non-volatile data
- + Supports transparent data exchange with RFID media
- + CCID and PC/SC 2.01
- + Support of segment initialization function (LEGIC SM-4500 frontend only)

* * †††		·	F				Ë.	\odot		Ρ	co s		0	
Elevator	EV Chargers	Access	Shop POS	Fitness Equipment	Ticket POS	PC Log-on	Document Management	Driver ID	Vending	Parking	Gaming	Locker Locks	Time Attendance	Industrial PC



TECHNICAL DATA							
FREQUENCIES	125 kHz (LF) / 13.56 MHz (HF)						
ANTENNAS	Integrated						
DIMENSIONS (L X W X H)	Approx. 76.00 x 49.00 x 8.20 mm / 2.99 x 1.93 x 0.32 inch						
	USB: 4.3 V - 5.5 V						
POWER	Generic interface (X1): 3.3 V \pm 5%						
FOWER	RS-232: requires 5 V external power supply						
	PS2 classified power source according to IEC 62368-1, short-circuit current < 8 A						
CURRENT CONSUMPTION	RF field on: 140 mA typically						
TEMPERATURE RANGE	Operating: -25 °C up to +80 °C (-13 °F up to +176 °F)						
IEWPERATORE RANGE	Storage: -40 °C up to +85 °C (-40 °F up to +185 °F)						
RELATIVE HUMIDITY	5% to 95% non-condensing						
READ/WRITE DISTANCE	LF and HF: up to 100 mm / 4 inch, depending on environment and transponder						
OPERATING MODES (USB)	USB keyboard emulation – USB virtual COM port – CCID / PC/SC 2.01						
MTBF	500,000 hours						
WEIGHT	Approx. 10 g / 0.35 oz (without cable)						
	Depending on the firmware version and installed options, ELATEC readers and modules						
SUPPORTED OPTIONS AND	can support a wide range of RFID technologies. Please refer to the relevant ELATEC						
TRANSPONDERS	transponder matrix (available at <u>www.elatec-rfid.com/int/transponder-technology</u>) for more						
	information about the available options and RFID technologies supported by the product.						
OS SUPPORT	, <i>, , ,</i> ,	versions, Linux, Android ¹), iOS ¹), MAC OS X ¹)					
PERIPHERAL INTERFACES	USB, RS-232, TTL serial (logic level 3.3 V, CMOS, 5 V tolerant), I ² C, 4 GPIOs, Clock/Data,						
	Wiegand D0/D1, 2 SAM slots for ID-000 card format						
TRANSMISSION SPEED	Host: USB full speed (12 Mbit/s), RS-232: up to 115,200 baud, HF Air: up to 848 kbit/s						
CERTIFICATION NAME	TWN4 MultiTech 2 LEGIC M LF H	F					
CERTIFICATIONS	Non-exhaustive list ²):						
OEKTI IOATIONO	CE/RED, FCC, IC, REACH and RoHS-III compliant						
	Modules with LEGIC SM-4200						
	Т4ВО-В6	Standard reader module					
	Т4ВО-В6-Р	Reader module with P option					
	T4BO-B6-PI	Reader module with PI options					
ORDER CODES							
Modules with LEGIC SM-4500							
	T4BO-B6-5	Standard reader module					
	T4BO-B6-5P	Reader module with P option					
	T4BO-B6-5PI	Reader module with PI options					

¹⁾On request

²⁾The product has been certified for use in many countries and regions. Contact your Sales representative for detailed information about all certifications and approvals granted to the product.

ACCESSORIES

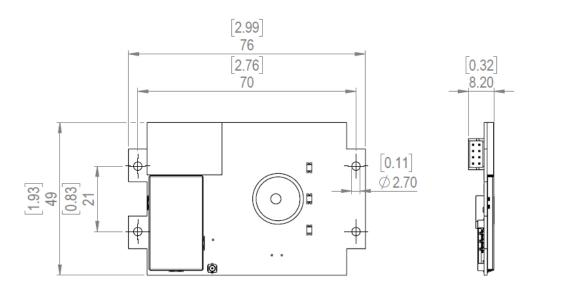
	ELATEC RFID readers and modules can be delivered with additional cables or external
CABLES AND POWER SUPPLIES	power supplies. Refer to the data sheet Cables for ELATEC devices for detailed
	information.

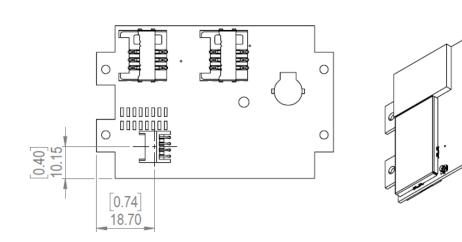


Ø

۵

TECHNICAL DRAWINGS





All measures in mm [inch]

ELATEC GmbH

Zeppelinstr. 1 82178 Puchheim Germany P +49 89 552 9961 0 F +49 89 552 9961 129 E-Mail: info-ffid@elatec.com Website: elatec.com

ELATEC Systems GmbH Schwieberdinger Str. 44

71636 Ludwigsburg Germany P +49 7141 309736 0

E-Mail: info-rfid@elatec.com Website: elatec.com ELATEC Inc. 1995 SW Martin Hwy Palm City • FL 34990 USA P +1 772 210 2263 F +1 772 382 3749 E-Mail: americas-info@elatec.com Website: elatec.com

ELATEC Technology (Shenzhen) LLC

918, Main Building, Tian An Cyber Times Tower, No. 6, Tairan Fourth Road, Tian 'an Community, Shatou Neighborhood Futian District • Shenzhen • China P/F +86 755 2394 6014 E-Mail: apac-info@elatec.com Website: elatec.com

ELATEC reserves the right to change any information or data in this document without prior notice. ELATEC declines all responsibility for the use of this product with any other specification but the one mentioned above. Any additional requirement for a specific customer application has to be validated by the customer himself at his own responsibility. Where application information is given, it is only advisory and does not form part of the specification. Disclaimer: All names used in this document are registered trademarks of their respective owners.